HMF 3220K-RCS

The HMF 3220K-RCS is a versatile crane with high manoeuvrability and working speed.



Main benefits

- Great flexibility and smooth operation for demanding tasks
- High lifting capacity
- · Strength and operational safety

A sturdy and flexible crane

The HMF 3220K-RCS is a versatile crane with a wide variety of options. The crane can be used either as a hook crane, with hoist and/or combined with HMF's Fly-Jibs, which provides the user with a total impression of easy operation and unique capacity, maximum safety and great control of lifting tasks.

The crane provides for low costs of ownership for you as a crane owner. With a low tare weight and reduced space requirements, maximum utilization of the truck body as well as savings on fuel are ensured.

The crane is moreover designed in a service-friendly manner and with internal hose routing to protect against external damage. This ensures easy maintenance, little downtime and ultimately low costs of ownership.

Additionally, the crane can be delivered with HMF's load-dependent EVS system monitoring and ensuring stability.

Why choose the 3220K?

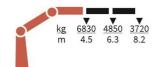
 The dual link arm system ensures strength and stability in all boom positions.

PERFORMANCE	3220-K2	3220-K3	3220-K4	3220-K5	3220-K6	3220-K7	3220-K8
Load Moment (tm)	30,7	29,8	29,5	28,7	27,9	27,8	27,1
Hydraulic reach (m)	8,3	10,3	12,4	14,6	16,8	19	21,3
Weight excl. stabilizers (Kg)	2590	2790	2990	3160	3320	3470	3595
Weight of stabilizers, standard (Kg)	370	370	370	370	370	370	370
Lift-to-weight ratio	10,4	9,4	8,8	8,1	7,6	7,2	6,8
Slewing Angle (°)	∞	∞	∞	∞	∞	∞	∞
Slewing torque (kgm)	3800	3800	3800	3800	3800	3800	3800
Working pressure (bar)	365	365	365	365	365	365	365
GEOMETRY							
Height above mounting surface (mm)	2350	2350	2350	2350	2350	2350	2350
Width, folded, standard (mm)	2500	2500	2500	2500	2500	2500	2500
Length of crane, no extra valves (mm)	1024	1024	1024	1024	1024	1130	1130

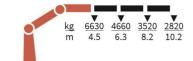
Lifting Capacity



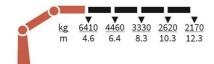




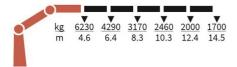
3220-K3-RCS



3220-K4-RCS



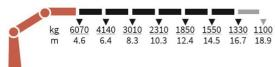
3220-K5-RCS




FJ1000-K5



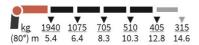
3220-K6-RCS



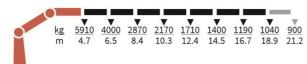
FJ600-K3



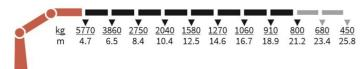
FJ600-K4



3220-K7-RCS



3220-K8-RCS



Basics and options

Basics HMF 3220K-RCS

Electronic speed adaptation, HDL-d

Progressive crane control

Priority flow control

Dual Power plus link arm system

Proportional control valve PVG 32

Radio remote control of stabilizer beams and stabilizer legs on crane

Internal hose routing

Environmentally friendly quality coating

RCL safety system

Options

Co	nτ	rol	St	હો	CIO	ns

Personnel basket on crane - MEWP

Control systems

Radio remote control Maxi

Radio remote control Mini

Radio remote control with Power display

Extra digital outputs

Electrical options

Spotlight

___ Voltage

Extra valves

Extra valves in hose guides

Extra valves in hose reels, internally led

Extra valves in hose reels, externally led

Multi-coupling

Fly-jib

Fly-jib 600

Fly-jib 1000

Personnel basket on Fly-jib

Hydraulic hoist

Full hoist preparation

Hydraulic hoist 2500

2-part snatch block

Hydraulics

Ball valve for tank

Oil cooler, medium

Oil cooler, large

1 radio remote controlled available proportional function

3rd extra valve

Biodegradable oil

Oil tank 160 l mounted on the crane

Temperature monitoring

Mechanical options

Manual extension

Shielding of load-holding valve

Protective guard at the rear of the jib

Mounting bolt kit

Fittings for mounting bolt kits

Stability and safety

Electronic vehicle stability - EVS

٨	 ۱,	S	 i+	^	h

Cylinder limitation

2-section Cylinder and beam limitation

2CYBEL-I

Limitation of working area - horizontal

Cabin anti-crash

2-stage load moment limitation

Preparation for alternative stability system

Alarm flash on stabilizer legs

Calibration bypass

Light tower

Beam and height warning

Stabilizer leg warning

Stabilizer beams and legs

Hydraulic swing-up stabilizer legs

Manual swing-up stabilizer legs with gas spring

Fixed vertical stabilizer legs

Footplate with ball joint

Footplate extended

Hydraulic stabilizer beams 5.6 m - 6.4 m